WINTS

VENTS Lumis Series



Exhaust axial fan with integrated light source. Air capacity up to 115 m3/h

Applications

- Continuous or periodic exhaust ventilation of bathroom, showers, kitchens and other utility spaces.
- Ventilation shaft mounting or duct connection.
- Low to medium air flow motion for short distances at low air resistance.
- Compatible with 100 mm air ducts.

Design

- Modern design and aesthetic look.
- The casing and the impeller are made of high-quality durable ABS plastic, UV resistant.
- The impeller design enhances the fan efficiency and prolongs the motor service life.
- The 10 watt LED backlight lamp is integrated in the casing with a working life of 40 000
- The lamp colour temperature is 3000 K (warm light).
- Protection rating IP 24

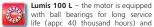
Motor

- · Reliable motor with low energy demand.
- Designed for continuous operation and requires no maintenance.
- Equipped with overheating protection.

Modifications and options



Lumis 100 K - the fan is equipped with a back valve to prevent air back drafting.



with ball bearings for long service life (appr. 40 thousand hours) and fan mounting at any angle. The bearings are maintenance-free and contain enough grease for the entire operating period.



Lumis 100 turbo - high-powered

Control


Manual:

- The fan is controlled with a room light switch (not included in the delivery).
- · Speed control with a thyristor speed controller, refer to the Electric accessories. Several fans may be connected to one controller.
- · Speed control with a an electronic control unit BU-1-60, refer to the Electric accessories. The control unit is available upon separate order.

Mounting features

- The fan is mounted directly into the ventilation shaft.
- Flexible duct connection is recommended in case of the remote ventilation shaft location. The air duct is connected to the fan exhaust flange through a clamp.
- Fixing to wall with screws.
- Suitable for ceiling mounting.

Aerodynamic characteristics



Technical data

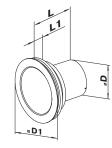
Model	Frequency [Hz]	Voltage [V]	Power Consumption [W]	Current [A]	R.p.m.	Maximum air capacity [m³/h]	Sound Pressure Level at 3 m [dB(A)]	Weight [kg]
VENTS Lumis 100	50/60	220-240	24	0,135	2410	92	33	0,79
VENTS Lumis 100 turbo	50/60	220-240	26	0,15	2400	115	37	0,87

Mounting example



Overall dimensions

Model	Dimensions [mm]				
Model	ØD1	ØD	L	L1	
VENTS Lumis 100	178	99,4	133,5	46	
VENTS Lumis 100 turbo	178	99,4	133,5	46	



www.airtechnic.gr Air-Conditioning & Ventilation Components & Systems

Μιχαήλ Καραολή 19, τκ 143 43, Ν. Χαλκηδόνα, Αθήνα Tηλ: 211 - 70.55.500 & 210 - 21.30.051, Fax: 210 - 22.23.283







Accessories

VENTS. Domestic ventilation. Catalogue №6 | 09-2015











Control unit



Clamps

Certificates



